





# Kennedy & Foster

35 Larkinson Avenue \*

Biggleswade

**SG18 0RF** 

£575,000

- EXECUTIVE STYLE DETACHED RESIDENCE
- THREE RECEPTION ROOMS
- SPACIOUS KITCHEN/BREAKFAST ROOM
- CLOAKROOM

- TWO ENSUITES & FAMILY BATHROOM
- FOUR GOOD SIZED DOUBLE BEDROOMS
- GOOD SIZE CORNER PLOT
- GARAGE & DRIVEWAY WITH AMPLE PARKING







Built to the Nene style on this private road in Larkinson Avenue on the popular St Andrews development. This spacious executive detached residence on a corner plot offers an amazing floorplan as follows: Entrance Hall, cloakroom, study, dining room, lounge, spacious kitchen/breakfast room with integrated appliances. Four good sized bedrooms, two ensuites and family bathroom. To compliment this family home is a garage, driveway and gardens. Contact Kennedy & Foster to arrange your viewing.

## FRONT DOOR INTO:

#### **ENTRANCE HALL**

Stairs to first floor with under stairs storage cupboard, Amtico flooring, radiator, doors to:

## **DINING ROOM**

13' 06" x 10' 03" (4.11m x 3.12m) uPVC double glazed bay window to front. Radiator, uPVC double glazed window to side.

## KITCHEN/DINING ROOM

22' 02" x 9' 10" (6.76m x 3m) Wall, base and drawer units with work surfaces over, integrated fridge/freezer, dishwasher & washing machine. 1 1/2 bowl stainless steel single drainer sink unit with mixer tap, AEG built in appliances. Inset lighting, uPVC double glazed window to front, Amtico flooring, uPVC double glazed French doors to rear garden.

#### **CLOAKROOM**

Low level w.c. pedestal basin, radiator, Amtico flooring, extractor fan, consumer unit.

# **STUDY**

10' 03" x 6' 03" (3.12m x 1.91m) Radiator, uPVC double glazed window to side.

#### LOUNGE

16' 11" x 12' 10" (5.16m x 3.91m) uPVC double glazed windows & 2 French door to rear garden, two radiators, Amtico flooring, triple aspect.

#### FIRST FLOOR LANDING

Access to loft, radiator, doors to:

## **MASTER SUITE BEDROOM**

13' 02" x 10' 09" (4.01m x 3.28m) Two built in triple wardrobes, radiator, uPVC double glazed window to front, door to:

## **ENSUITE**

Low level w.c. fully tiled double shower cubicle with rainwater head shower over and handheld shower attachment. pedestal basin, tiled flooring, extractor fan, inset lighting, heated towel rail.

## **BEDROOM TWO**

12' 03" x 10' 04" (3.73m x 3.15m) Dual aspect uPVC double glazed windows, radiator. Door to:

#### **ENSUITE**

Fully tiled double shower with rainwater head shower and shower attachment over. Pedestal basin, low level w.c. heated towel rail, frosted uPVC double glazed window to front.

#### **BEDROOM THREE**

13' 04" x 8' 03 " (4.06m x 2.51m) Dual aspect uPVC double glazed windows. Radiator.

#### **BEDROOM FOUR**

9' 06" x 8' 05" (2.9m x 2.57m) Radiator, uPVC double glazed window to rear.

## **BATHROOM**

Panelled bath with modern mixer tap, pedestal basin, low level w.c. heated towel rail, complimentary wall tiling to half height, inset lighting, tiled flooring.

#### **OUTSIDE**

### **FRONT GARDEN**

Lawn, gated access to rear garden. Block paved driveway leading to:

#### **GARAGE**

23' 00" x 10' 09" (7.01m x 3.28m) Power & Light. Personnel door to rear garden.

## **REAR GARDEN**

Laid to lawn, outside tap, patio area, personnel door into garage.

## **AGENTS NOTES**

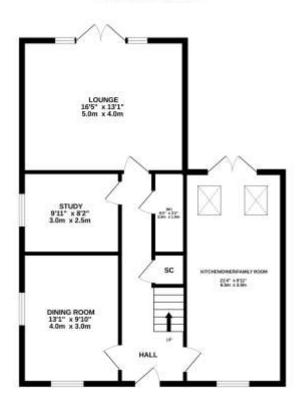
There is a maintenance charge for this development of £205.94 per annum.



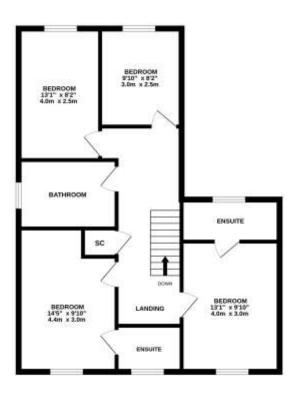




GROUND FLOOR 778 sq.ft. (72.2 sq.m.) approx.



1ST FLOOR 738 sq.ft. (68.6 sq.m.) approx.



## **COUNCIL TAX BAND**

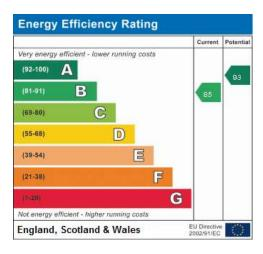
Tax band F

#### **TENURE**

Freehold

## **LOCAL AUTHORITY**

Central Bedfordshire Council



TOTAL FLOOR AREA: 1516 sq.ft. (140.8 sq.m.) approx.

Whilst every alternat has been made to ensure the security of the floorplan commend were, measurements of book, whether, made and are offer former and again states and an expectation and an expectation of the security of security and properties and an expectation of the expectation of the expectation of the expectation and the expectation of the expectation of the expectation of efficiency can be given.

Made with the expect of 502-8.

# **OFFICE**

2 Market House Market Square Biggleswade Bedfordshire SG18 8AQ **T**: 01767 601122

E: sales@kennedyfoster.co.uk

Agents Note: Whilst every care has been taken to prepare these particulars, they are for guidance purposes only. All measurements are approximate are for general guidance purposes only and whilst every care has been taken to ensure their accuracy, they should not be relied upon and potential buyers/tenants are advised to recheck the measurements