



10 Derwent Avenue

Biggleswade

SG18 8LY

£425,000

- EXTENDED WELL PRESENTED PROPERTY
- 4 BEDROOMS
- KITCHEN AND DINING AREA
- LOUNGE

•

- STUDY
- UTILITY/STORE AREA
- CLOAKROOM AND FAMILY BATHROOM
- GARDENS AND PARKING FOR C 3
  CARS



EXTENDED well presented semi situated in an ideal location within walking distance of the train station and town centre. This lovely home offer excellent versatile accommodation as follows: Entrance porch, Lounge, kitchen and dining area. utility /store room, study, 4 bedrooms and family bathroom. Outside is a good size rear garden and parking for c3 cars to the front. A viewing comes highly recommended by Kennedy & Foster the Sole Agents.

### FRONT DOOR INTO:

# ENTRANCE PORCH Door to:

# LOUNGE

23' 03" x 12' 05" (7.09m x 3.78m) Coving to ceiling, stairs to first floor, laminate flooring. Doors to:

#### **DINING ROOM**

11' 11" x 9' 08" (3.63m x 2.95m) uPVC double glazed window to rear, radiator. Arch to:

#### **KITCHEN**

10' 05" x 9' 06" (3.18m x 2.9m) Wall, base and drawer units with work surfaces over, under cupboard lighting, space for oven with extractor hood over, dishwasher and fridge. Stainless steel single drainer sink unit with mixer tap. uPVC double glazed door to rear. Doors to:

### **INNER LOBBY**

Door to:

# CLOAKROOM

Low level W.C, vanity basin with cupboards under, extractor fan, radiator.

#### UTILITY AREA/STORAGE

11' 02" x 8' 07" (3.4m x 2.62m) Space and plumbing for washing machine, space for tumble dyer and fridge/freezer, wall mounted gas boiler, uPVC double glazed door to front. Door to:

### STUDY

10' 06" x 7' 07" (3.2m x 2.31m) uPVC double glazed window to front.

# FIRST FLOOR LANDING

Linen cupboard, shelved cupboard, access to partially boarded loft with ladder and light. Doors to:

# **BEDROOM ONE**

12' 05" x 10' 08" (3.78m x 3.25m) Two double built in wardrobes with hanging rail, two uPVC double glazed windows to front.

### **BEDROOM TWO**

12' 10" x 6' 10" (3.91m x 2.08m) Radiator, access to partially boarded loft with ladder and light, uPVC double glazed window to front.

#### **BEDROOM THREE**

17' 11" x 6' 10" (5.46m x 2.08m) uPVC double glazed window to rear, radiator. Arch way to dressing area.

# **BEDROOM FOUR**

9' 11" x 6' 04" (3.02m x 1.93m) uPVC double glazed window to rear, radiator.

# BATHROOM

Panelled bath with mixer tap and shower over, shower screen, low level W.C, vanity basin drawers under, uPVC double glazed frosted window to rear, heated towel rail.

#### OUTSIDE

**FRONT** Parking for approx. 3 cars.

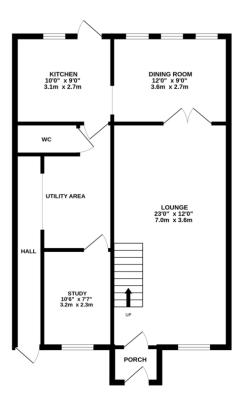
### **GENEROUS SIZE REAR GARDEN**

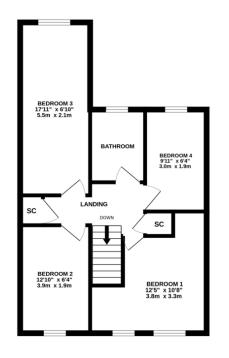
Paved patio, shed, laid to lawn, outside tap, shrubs.



GROUND FLOOR

1ST FLOOR



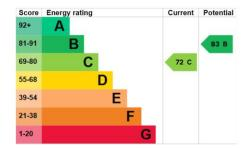


COUNCIL TAX BAND Tax band D

# TENURE

Freehold

# LOCAL AUTHORITY



Whilst every attempt has been made to ensure the accuracy of the floopfain contained here, measurements of doors, windows, not measurements them are approximate and no responsibility is taken for any error, omission or mis-statement. This plan is for illustrative purposes only and should be used as such by any prospective purchaser. The services, systems and appliances shown have not been tested and no guarantee as their operability or efficiency can be given.

OFFICE 2 Market House Market Square Biggleswade Bedfordshire SG18 8AQ T: 01767 601122 E: sales@kennedyfoster.co.uk Agents Note: Whilst every care has been taken to prepare these particulars, they are for guidance purposes only. All measurements are approximate are for general guidance purposes only and whilst every care has been taken to ensure their accuracy, they should not be relied upon and potential buyers/tenants are advised to recheck the measurements